
ACS Fall 2024 Mobile App -iPhone

Stay Connected to ACS Fall 2024!

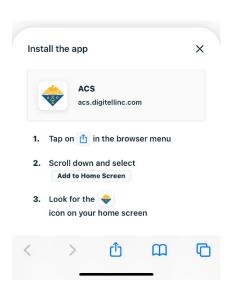
No app store hassle required! Simple follow the QR code on your mobile device or the steps from this flyer. You'll get a prompt to add it to your home screen for quick access. Don't forget step 3 and 5 to receive notifications and to connect to the other attendees.



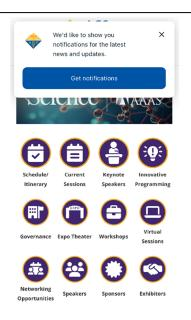
Step 1: Go to acs.digitellinc.com or use the QR Code. Click the "Install" button that pops up.



Step 2: Follow the directions at the bottom of the screen.

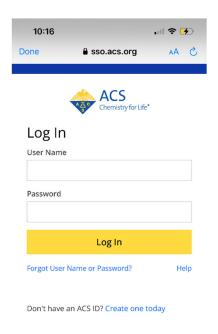


Step 3: Remember to turn on your notifications for the app to stay current on information for the meeting.



ACS Fall 2024 Mobile App -iPhone

Step 4: Log-In with your ACS ID, the same one you used to register for the meeting.



Step 5: Select Attendees on the home screen and then edit profile and privacy setting to allow yourself to be searchable by other attendees.

